

Chapter 1

Fundamentals of Quantitative Design and Analysis

Part 1: Overview

"I think it's fair to say that personal computers have become the most empowering tool we've ever created. They're tools of communication they're tools of creativity, and they can be shaped by their user."

— Bill Gates, February 2004

Acknowledgements

Thanks to many sources for slide material

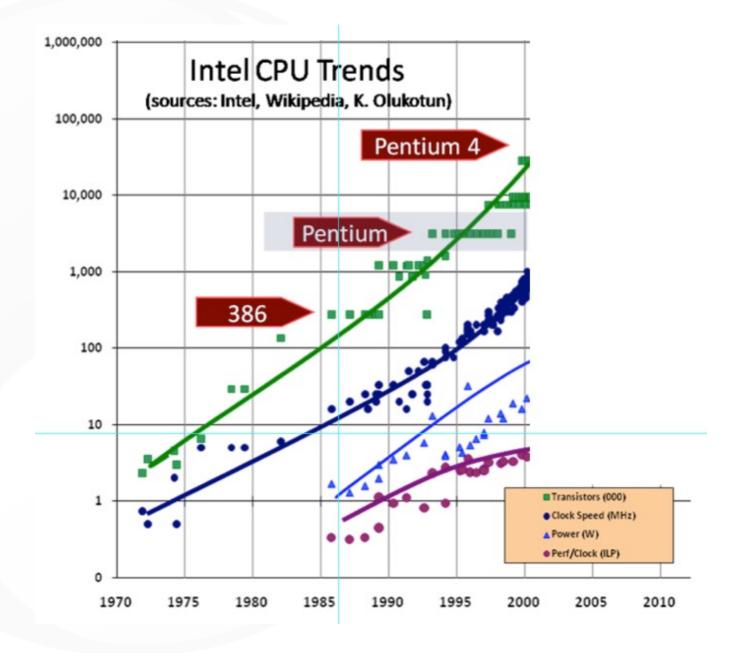
- © 1990 Morgan Kaufmann Publishers, © 2001-present Elsevier Computer Architecture: A Quantitative Approach by J. Hennessy & D. Patterson
- © 1994 Morgan Kaufmann Publishers, © 2001-present Elsevier Computer Organization and Design by D. Patterson & J. Hennessy
- © 2002 K. Asinovic & Arvind, MIT
- © 2002 J. Kubiatowicz, University of California at Berkeley
- © 2006, © 2010 No Starch Press for Inside the Machine by J. Stokes
- © 2007 W.-M. Hwu & D. Kirk, University of Illinois & NVIDIA
- © 2007-2010 J. Owens, University of California at Davis
- © 2010 CRC Press for Introduction to Concurrency in Programming Languages by M. Sottile, T. Mattson, and C. Rasmussen
- © 2017, IBM POWER9 Processor Architecture by Sadasivam et al., IBM
- © 2016, © 2019 POWER9 Processor User's Manual, IBM
- © The OpenPOWER Foundation

Computer Technology

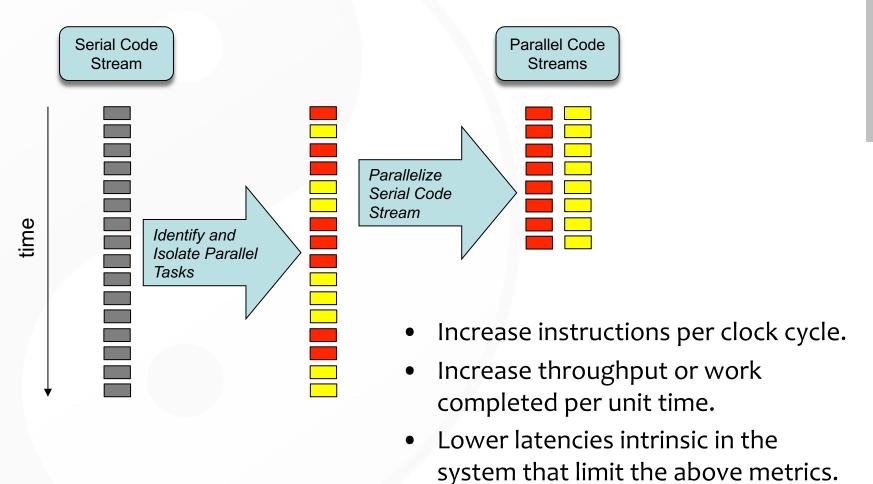
- Performance Improvements
 - Improvements in semiconductor technology
 - Feature size and clock speed
 - Improvements in computer architectures
 - Enabled by HLL compilers and UNIX
 - RISC (Reduced Instruction Set Architecture)
 - Invented by John Cocke @ IBM (early 1970s)
 - » Resulted in general-purpose IBM 801
 - » Led to the RISC architectural revolution in 1980s (Patterson & Hennessy)
- End Result
 - Lightweight computers
 - Productivity-based managed/interpreted programming languages

```
10 μm – 1971
6 µm – 1974
3 µm – 1977
1.5 µm – 1982
1 µm – 1985
800 nm - 1989
600 nm - 1994
350 nm – 1995
250 nm - 1997
180 nm – 1999
130 nm - 2001
90 nm - 2004
65 nm - 2006
45 nm – 2008
32 nm - 2010
22 nm - 2012
14 nm - 2014
10 nm - 2016-2017
7 nm - 2018-2019
```

5 nm - 2020-2021




How to Improve Performance



How To Increase Instructions Per Clock Cycle?

Pipelining

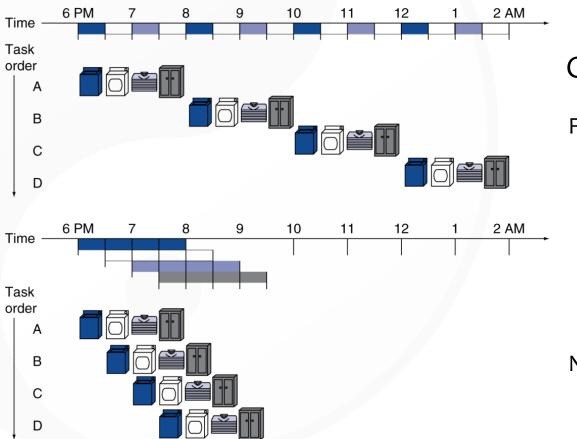
 Breakdown complex instructions into a set of smaller steps that are executed in order like a factory assembly line.



Source: Matthew Sottile

Pipelining: Analogy

- Pipelining laundry overlaps execution
 - Parallelism improves performance



One load = 2 hours

Four loads:

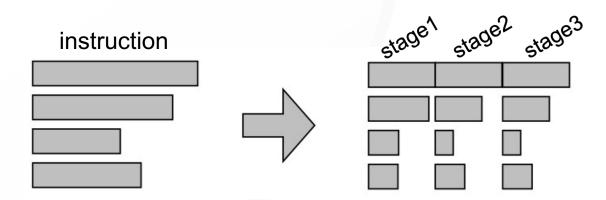
- serial throughput:0.5 load/hour
- pipelined throughput:1.14 load/hour
- speedup:8 / 3.5 ≈ 2.3

Non-stop speedup:

$$2n/(0.5n + 1.5) \approx 4$$

Pipelining: Evolution

- Increase # of steps, thus decreasing complexity of each step and allowing each step to complete faster.
- Fine-grained steps reduce the difference between times in each stage for instructions of differing complexity.
- If all instructions use the same pipeline, each instruction takes effectively the same amount of time to complete.



instr E

instr F

instr W

instr X instr Y

Pipelining in Practice

PROGRAM
instr A
branch instruction → instr B
instr C
instr D

- A fully saturated pipeline can ideally yield one completed instruction per cycle.
- As pipelines get deeper and deeper, more important than ever to avoid bubbles or pipeline flushes that result in an increase in average cycles per instruction.

time Branch taken. WB_A MEM_A IF_{A} ID_A EX_A Flush the pipeline. IF_B EXB ID_{R} IF_{C} ID_{C} IF_{D} IF_x ID_x EX_{x} MEM_x WB_v program IF_{v} ID_{v} EX_{v} MEM_{v} WB_v flow

Pipelining Requires ILP

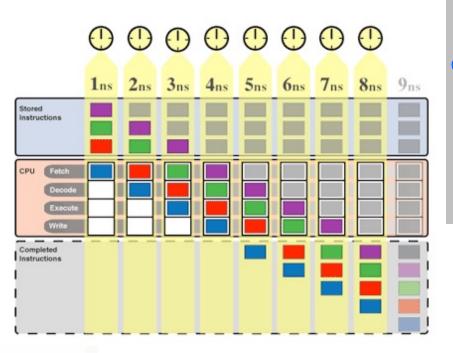
- Why does pipelining work?
- Instruction-level parallelism (ILP)
 - Non-trivial portions of program code are composed of sequences of instructions that can be reordered and executed in parallel without impacting the output of the program.

```
mov ax, 4
mov bx, 5
add cx, ex, ex
mul dx, ex, ex
bne cx, dx, label
```

 The pipeline allows multiple instructions to be "in-flight" at any given time.

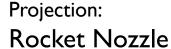
The MHz Race ...

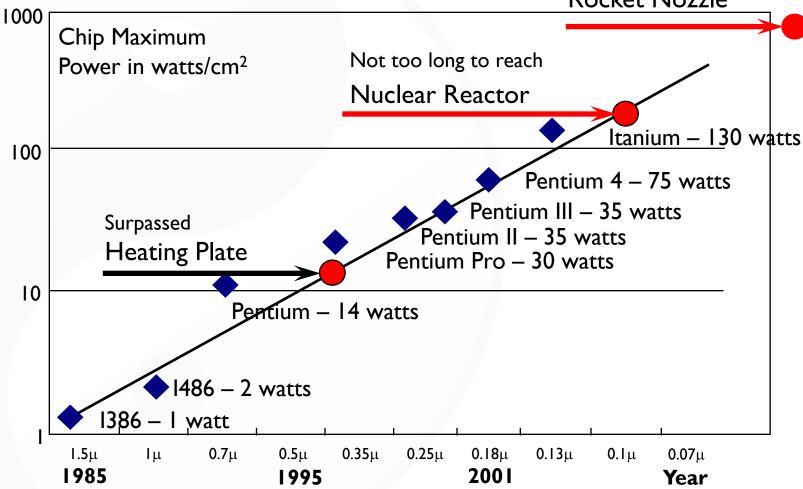
 Industry got away with increases in pipeline depth and related hardware complexity (see Intel CPU Trends slide) to ramp-up processor clock speeds.



- "Houston ... we have a problem ..."
 - Power and cooling are design constraints of equal importance to performance now.
 - Cooling: amount of cooling necessary, type of cooling, packaging.
 - Power: battery requirements, electric bills.

Power Density

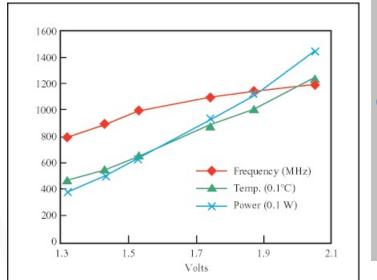




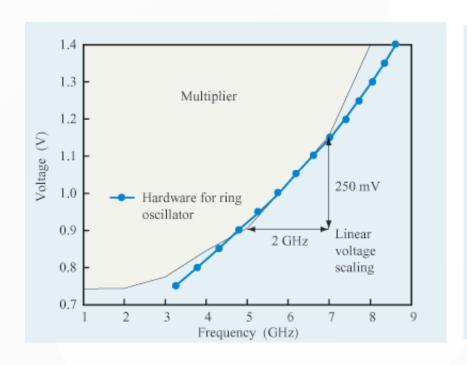
Source: Fred Pollack, Intel. New Microprocessor Challenges in the Coming Generations of CMOS Technologies, MICRO32 and Transmeta

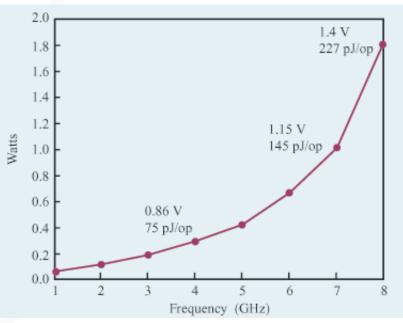
Power

- Power is really a function of ...
 - Die size
 - More transistors and wires to feed
 - Frequency f
 - How often do you need to feed them
 - Voltage V
 - At what level do you need to feed them
- Pipelining: A double-edged sword
 - Better Performance (Maybe) and Higher Power Consumption
 - Increase # of small steps to realize an instruction.
 More small steps = deeper pipeline = higher f and V, thus enabling better performance but ...
 - Better performance only if pipeline can be kept full. Difficult to do as pipelines get deeper.



Frequency, Voltage, and Power





Solutions to Power & Cooling

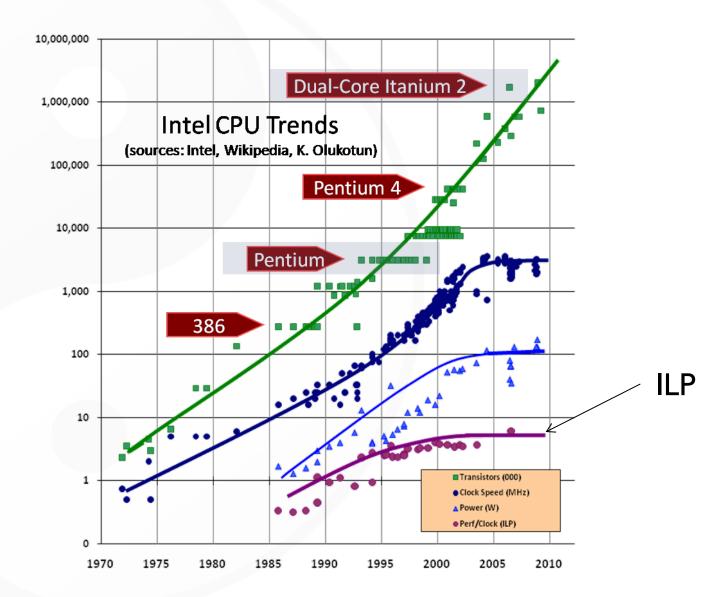
- Reduce component count (transistors and wires)
 - Reduce complexity, e.g., ARM and Transmeta CPUs
- Shrink components
 - Moore's Law: An observation that the number of transistors on a chip doubles every year while costs are halved.
 - Caveat: The End of Moore's Law?
 - 2019: Intel @ 10nm. AMD & Apple @ 7nm.
 - Further shrinking has gotten more complicated.
 - No transistor shrink from Intel between 2014-2019.
- Reduce leakage of transistors
- Manage power intelligently via software
 - Example: C. Hsu & W. Feng, "A Power-Aware Run-Time System for High-Performance Computing," ACM/IEEE SC 2005, November 2005.

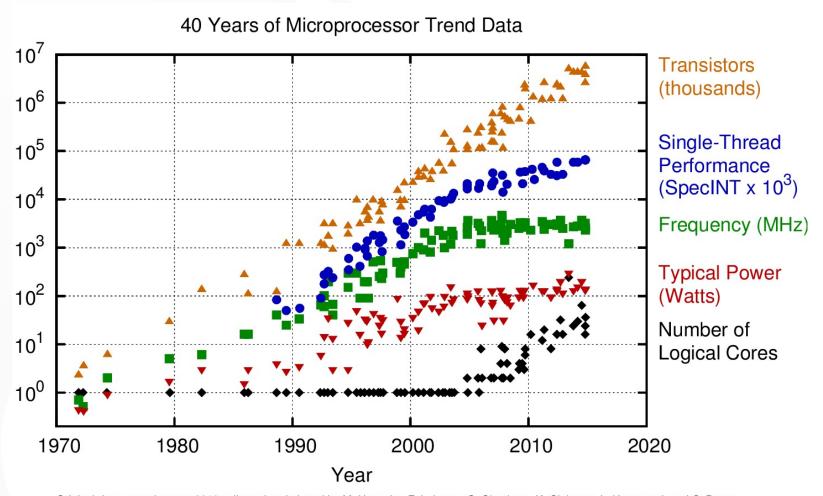
Recall: Pipelining Requires ILP

- Why does pipelining work?
- Instruction-level parallelism (ILP)
 - Non-trivial portions of program code are composed of sequences of instructions that can be reordered and executed in parallel without impacting the output of the program.

```
mov ax, 4
mov bx, 5
add cx, ex, ex
mul dx, ex, ex
bne cx, dx, label
```

 The pipeline allows multiple instructions to be "in-flight" at any given time.





Original data up to the year 2010 collected and plotted by M. Horowitz, F. Labonte, O. Shacham, K. Olukotun, L. Hammond, and C. Batten New plot and data collected for 2010-2015 by K. Rupp

https://www.karlrupp.net/wp-content/uploads/2015/06/40-years-processor-trend.png

Key to Performance: ILP?

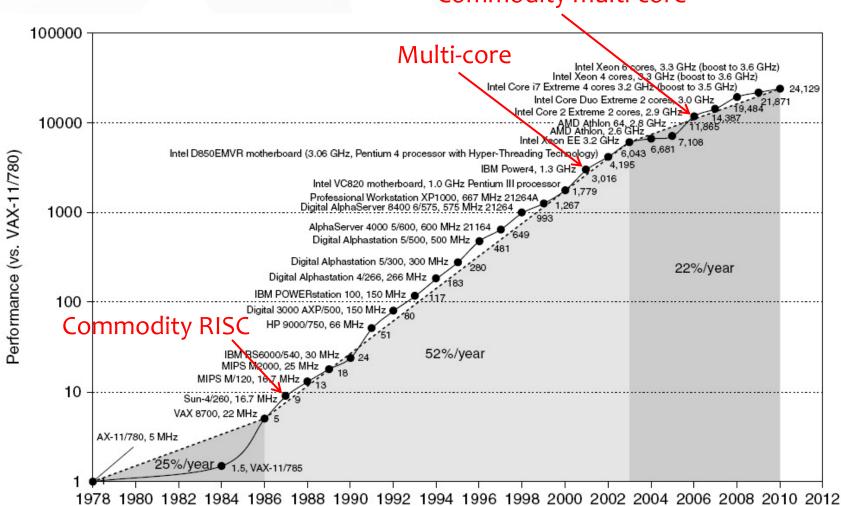
- Smaller steps = deeper pipeline = more ILP = higher f
 but ...
 - Hardware much more complex
 - Hardware runs hotter
 - Deeper pipelines and better ILP identification has gotten harder and more costly

 diminishing returns
- Solution? Other forms of parallelism
 - Data-level parallelism (DLP)
 - Vector architectures and graphics processing units (GPUs)
 - Thread-level parallelism (TLP)
 - Multicore
 - Request-level parallelism (RLP)

A change in technology direction that forces a fundamental rethinking of how to continue boosting performance.

Single-Processor Performance






Current Trends in Architecture

- Cannot continue to rely only on instruction-level parallelism (ILP)
 - Single-processor performance improvement ended in 2003
 - The "power wall" is rearing its ugly head
- New models for performance
 - Data-level parallelism (DLP)
 - Vector architectures and graphics processing units (GPUs)
 - Thread-level parallelism (TLP)
 - Multicore
 - Request-level parallelism (RLP)
- Consequence
 - Explicit restructuring of an application

Why Multicore?



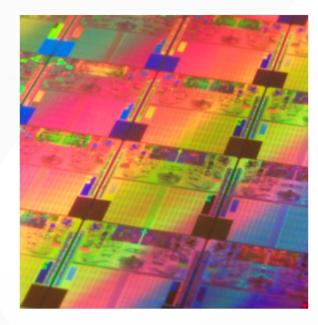
- The MHz race ran out of steam
 - The "free ride" is over
 - Trade-off between raw performance and practical physical implementation and utilization.
 - Power consumption an increasingly "hot" issue
 ... enough to nearly fry an egg.

Result


 Virtually impossible to buy a non-multicore processor in any computer now.

What is Multicore?

 A multicore chip is a single silicon die containing multiple fully functional sequential processor cores tied together to form a small parallel computer.




Source: Intel Corporation



Source: IBM

A Closer Look at Multicore




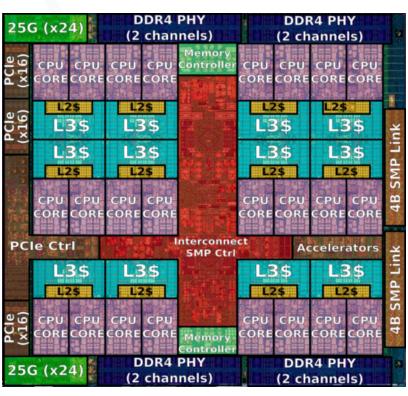
- Multicore Highlighted
 - Intel Core 2 processor on a larger silicon wafer.
- Anatomy
 - Two cores of Intel Core 2 processor separated by a red line.
 - Cache is the very regular portion. Light colored.
 - Functional units are up above. Dark colored.

A Closer Look at Multicore

IBM Power7

IBM Power9





Multicore: Solution to Power & Performance

Multicore Recipe

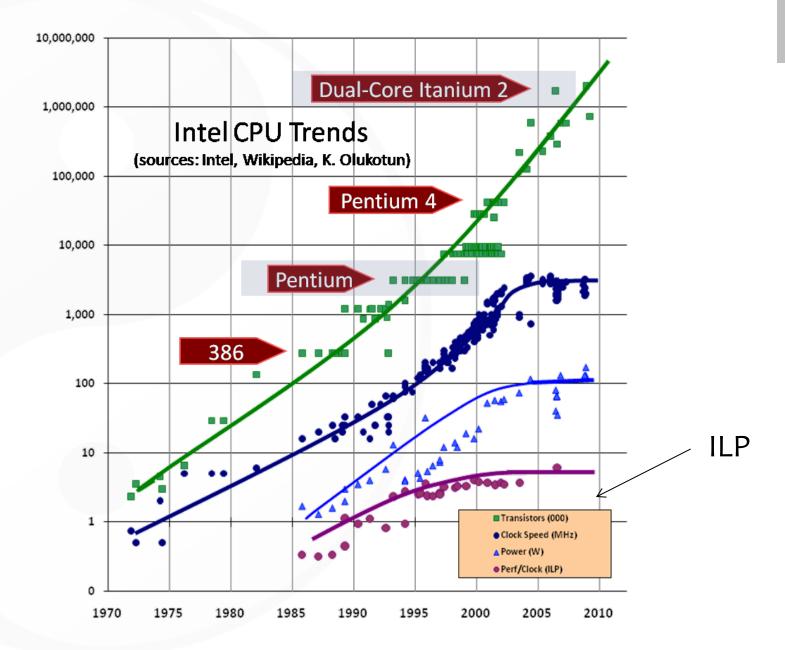
- Stop increasing the complexity of single cores.
- Replicate simpler cores on a die and exploit thread-level parallelism (TLP).
- Reduce clock rates as pipelines do not have to be so deep, thus reducing power requirements.

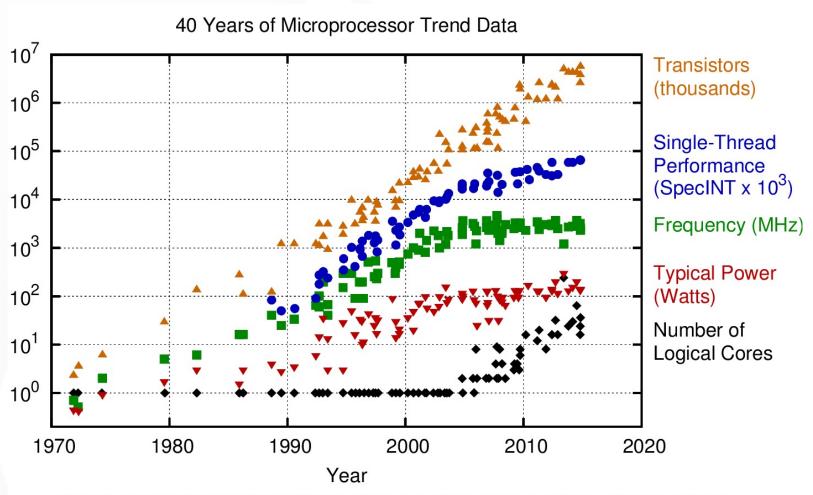
Hyperthreading NOT?!

- Many units in the CPU are shared between the "virtual cores" that hyperthreading provides, limiting performance seen in practice.
- Hyperthreaded processor (i.e., two-way simultaneous multithreading) still suffers from the complexity problem, leading to higher power and cooling requirements.

Don't Be Misled!

- Pipelining is here to stay.
 - At a certain granularity, blocks of instructions in typical programs exhibit a good degree of ILP.
- New CPUs still improve pipelining and related singlethreaded performance improvements.
 - ... but it's not the focus anymore.





Original data up to the year 2010 collected and plotted by M. Horowitz, F. Labonte, O. Shacham, K. Olukotun, L. Hammond, and C. Batten New plot and data collected for 2010-2015 by K. Rupp

https://www.karlrupp.net/wp-content/uploads/2015/06/40-years-processor-trend.png

Defining Computer Architecture

- "Old" View of Computer Architecture:
 - Instruction set architecture (ISA) design
 - Decisions regarding
 - registers, memory addressing, addressing modes, instruction operands, available operations, control flow instructions, instruction encoding
- "Real" Computer Architecture
 - Specific requirements of the target machine
 - Design to maximize performance within constraints: cost, power, and availability
 - Includes ISA, microarchitecture, hardware

Power and Energy

- Problem: Get power in, get power out
- Thermal Design Power (TDP)
 - Characterizes sustained power consumption
 - Used as target for power supply and cooling system
 - Lower than peak power, higher than average power consumption
- Clock rate can be reduced dynamically to limit power consumption
 - $P \alpha CV^2 f$, where C is capacitance being switched per clock cycle, V is supply voltage of processor, and f is switching frequency
- Energy per task is often a better measurement

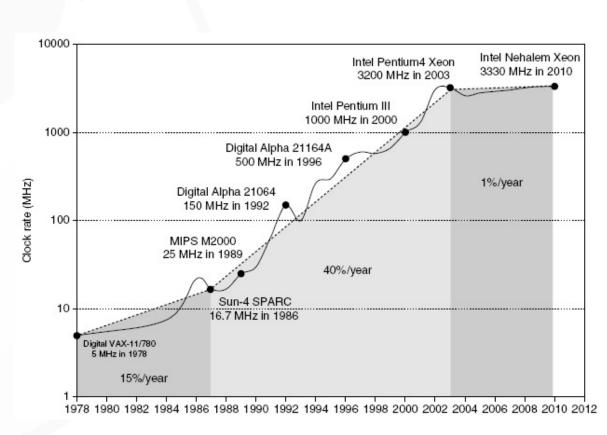
Dynamic Energy and Power

- Dynamic energy
 - Transistor switch from $0 \rightarrow 1$ or $1 \rightarrow 0$
 - ½ x capacitive load x voltage²
- Dynamic power
 - ½ x capacitive load x voltage² x frequency switched
- Reducing clock rate reduces power, not energy

Power

- Intel 80386 ~ 2 W
- 3.3-GHz Intel Core i7 ~ 130 W

- Heat must be dissipated from
 1.5 x 1.5 cm chip
- This is the limit of what can be cooled by air

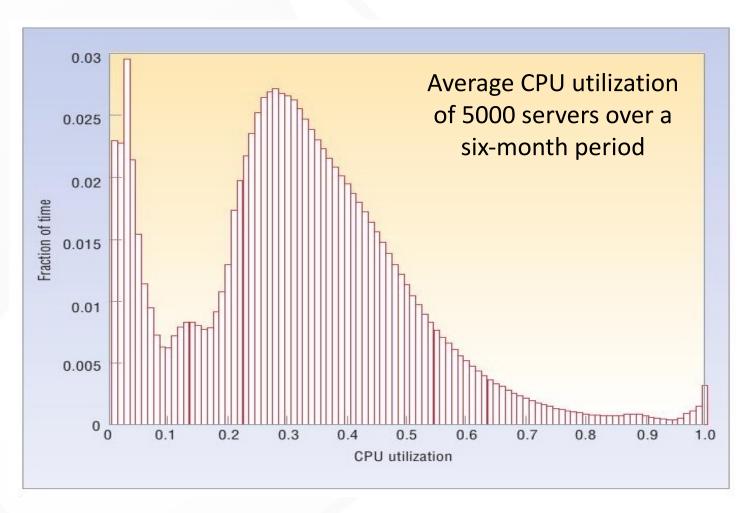


Reducing Power

- Techniques for Reducing Dynamic Power
 - Do nothing well
 - Dynamic voltage-frequency scaling (2005)
 - C. Hsu and W. Feng, "A Power-Aware Run-Time System for High-Performance Computing," ACM/IEEE SC, Nov. 2005.
 - Low-power state for DRAM and disks
 - Overclocking and turning off cores
 - Intel Turbo mode (2008)
 - Power capping via RAPL (2012-2013)
 - A technique available on Intel processors
 - B. Subramaniam and W. Feng, "Towards Energy-Proportional Computing for Enterprise Server Workloads," In 3rd ACM/SPEC International Conference on Performance Engineering (ICPE), Best Paper Award, April 2013.



Severe Underutilization in Data Centers

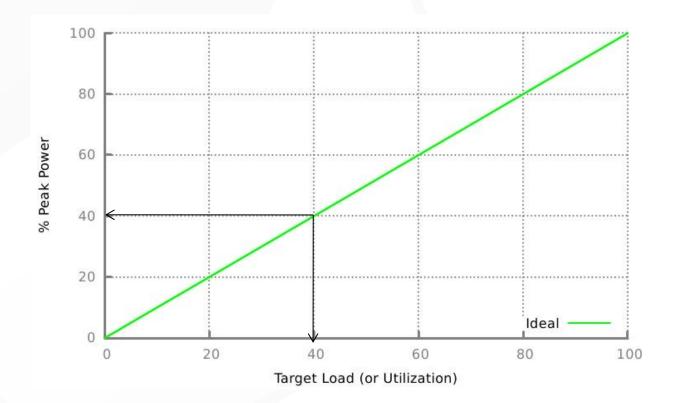


Source: L. A. Barroso et al., The Case for Energy-Proportional Computing, IEEE Computer, 2007

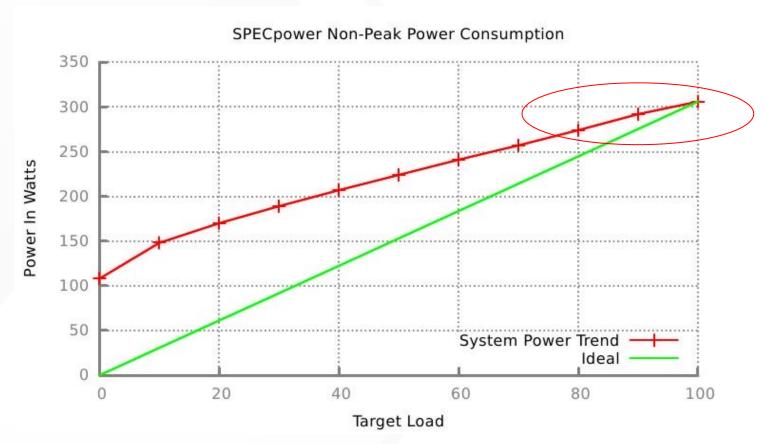
The Case for **Energy-Proportional** Computing

Luiz André Barroso and Urs Hölzle

Consume power proportional to utilization (or load level)



Power Efficiency at Different Levels of Utilization



Near energy-proportional power consumption at high levels of utilization

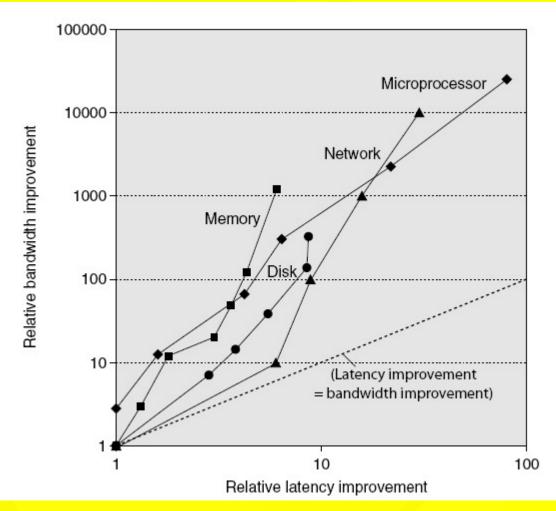
B. Subramaniam and W. Feng, "Towards Energy-Proportional Computing for Enterprise Server Workloads," In 3rd ACM/SPEC International Conference on Performance Engineering (ICPE), April 2013.

Static Power

- Static power consumption
 - Current_{static} x Voltage
 - Scales with number of transistors
 - How to reduce? Power gating

Bandwidth and Latency

- Bandwidth or throughput
 - Total work done in a given time
 - 10,000-25,000x improvement for processors
 - 300-1200x improvement for memory and disks
- Latency or response time
 - Time between start and completion of an event
 - 30-80x improvement for processors
 - 6-8x improvement for memory and disks



Bandwidth and Latency

Log-log plot of bandwidth and latency milestones

Transistors and Wires

- Feature Size
 - Minimum size of transistor or wire in x or y dimension
 - 40 years of shrinking
 - 10 microns in 1971 to 0.032 microns (32 nm) in 2011
 - Further shrinking slowing & getting more complicated
 - No transistor shrink from Intel 2014-2019! @ 14nm.
 - 2019: Intel @ 10nm while AMD & Apple @ 7nm.
 - 2020: IBM @ 7nm for POWER10 → DOE supercomputers: Sierra (LLNL) and Summit (ORNL)
 - Transistor performance scales linearly
 - Wire delay does not improve with feature size
 - Integration density scales quadratically

```
10 µm – 1971
6 µm – 1974
3 \mu m - 1977
1.5 µm – 1982
1 µm – 1985
800 nm - 1989
600 nm - 1994
350 nm - 1995
250 nm - 1997
180 nm - 1999
130 nm - 2001
90 nm - 2004
65 nm - 2006
45 nm - 2008
32 nm - 2010
22 nm - 2012
14 nm - 2014
10 nm - 2016-2017
7 nm - 2018-2019
5 nm - 2020-2021
```

Case Study for Transistors & Wires: IBM POWER

Feature	POWER7+	POWER8	POWER9	POWERI0
Year	2012	2014	2017	2020
Terminology	32 nm	22 nm	I4 nm	7 nm
Die Size	567 mm ²	649 mm ²	693 mm ²	602 mm ²
#Transistors	2.1B	4.2B	8.0B	18.0B
Max. Cores	8	12	12 / 24	15 / 30
Max. SMT Threads/Core	4	8	8 / 4	8 / 4
Max.Threads	32	96	96	120
Max. Frequency	4.0 GHz	4.15 GHz	4.4 GHz	4.0 GHz
L2 Cache	256 kB / core	512 kB / core	512 kB shared	512 kB / core
L3 Cache	80 MB	96 MB	120 MB	120 MB
Memory Support	DDR3	DDR3, DDR4	DDR4	DDR3-DDR5, GDDR6, HBM
I/O Bus	GC++	PCle Gen3	PCle Gen4	PCIe Gen5

Trends in Cost

- Cost driven down by learning curve
 - Yield
- DRAM: price closely tracks cost
- Microprocessors: price depends on volume
 - 10% less for each doubling of volume

Integrated Circuit Cost

Integrated Circuit

Cost of integrated circuit =
$$\frac{\text{Cost of die} + \text{Cost of testing die} + \text{Cost of packaging and final test}}{\text{Final test yield}}$$

$$\text{Cost of die} = \frac{\text{Cost of wafer}}{\text{Dies per wafer} \times \text{Die yield}}$$

$$\text{Dies per wafer} = \frac{\pi \times (\text{Wafer diameter/2})^2}{\text{Die area}} - \frac{\pi \times \text{Wafer diameter}}{\sqrt{2 \times \text{Die area}}}$$

Bose-Einstein formula:

Die yield = Wafer yield
$$\times 1/(1 + Defects per unit area \times Die area)^N$$

- Defects per unit area = 0.016-0.057 defects per cm² (2010)
- N = process-complexity factor = 11.5-15.5 (40 nm, 2010)

Dependability

- Module Reliability
 - Mean time to failure (MTTF)
 - Mean time to repair (MTTR)
 - Mean time between failures (MTBF) = MTTF + MTTR
 - Availability = MTTF / MTBF

Recall: Defining Computer Architecture

- "Old" View of Computer Architecture:
 - Instruction set architecture (ISA) design
 - Decisions regarding
 - registers, memory addressing, addressing modes, instruction operands, available operations, control flow instructions, instruction encoding
- "Real" Computer Architecture
 - Specific requirements of the target machine
 - Design to maximize performance within constraints: cost, power, and availability
 - Includes ISA, microarchitecture, hardware

Principles of Computer Design

- Take Advantage of Parallelism
 - e.g., multiple processors, disks, memory banks, pipelining, multiple functional units
- Principle of Locality
 - Reuse of data and instructions
- Focus on the Common Case
 - Amdahl's Law

$$Execution \ time_{new} = Execution \ time_{old} \times \left((1 - Fraction_{enhanced}) + \frac{Fraction_{enhanced}}{Speedup_{enhanced}} \right)$$

$$Speedup_{overall} = \frac{Execution \ time_{old}}{Execution \ time_{new}} = \frac{1}{(1 - Fraction_{enhanced}) + \frac{Fraction_{enhanced}}{Speedup_{enhanced}}}$$

Principles of Computer Design

Equation for Processor Performance

CPU time = CPU clock cycles for a program × Clock cycle time

$$CPU time = \frac{CPU \ clock \ cycles \ for \ a \ program}{Clock \ rate}$$

$$CPI = \frac{CPU \ clock \ cycles \ for \ a \ program}{Instruction \ count}$$

CPU time = Instruction count × Cycles per instruction × Clock cycle time

$$\frac{Instructions}{Program} \times \frac{Clock\ cycles}{Instruction} \times \frac{Seconds}{Clock\ cycle} = \frac{Seconds}{Program} = CPU\ time$$

Principles of Computer Design

Different instruction types having different CPIs

CPU clock cycles =
$$\sum_{i=1}^{n} IC_i \times CPI_i$$

CPU time =
$$\left(\sum_{i=1}^{n} IC_{i} \times CPI_{i}\right) \times Clock cycle time$$

Recall: Defining Computer Architecture

- "Old" View of Computer Architecture:
 - Instruction set architecture (ISA) design
 - Decisions regarding
 - registers, memory addressing, addressing modes, instruction operands, available operations, control flow instructions, instruction encoding
- "Real" Computer Architecture
 - Specific requirements of the target machine
 - Design to maximize performance within constraints: cost, power, and availability
 - Includes ISA, microarchitecture, hardware

What about models for cost, power, and availability?

Classes of Computers

- Personal Mobile Device (PMD)
 - Examples: Smartphones & tablet computers
 - Emphasis: Energy efficiency and real-time performance
- Desktop Computing
 - Emphasis: Price-performance ratio
- Servers
 - Emphasis: Availability, scalability, throughput
- Clusters / Warehouse-Scale Computers
 - Used for "Software as a Service (SaaS)"
 - Emphasis: Availability and price-performance
 - Sub-class: Supercomputers
 - Emphasis: Floating-point performance and fast internal networks

Flynn's Taxonomy (1966)

Classification of Computer Architectures

- Single instruction stream, single data stream (SISD)
- Single instruction stream, multiple data streams (SIMD)
 - Vector architectures
 - Multimedia extensions
 - Graphics processor units
- Multiple instruction streams, single data stream (MISD)
 - No commercial implementation
- Multiple instruction streams, multiple data streams (MIMD)
 - Tightly-coupled MIMD
 - Loosely-coupled MIMD

Additional Reading Assignments

- Brian Hayes, "Computing in a Parallel Universe,"
 American Scientist, November-December 2007.
 https://www.americanscientist.org/article/computing-in-a-parallel-universe
- Herb Sutter, "The Free Lunch Is Over: A Fundamental Turn Toward Concurrency in Software," Dr. Dobb's Journal, 30(3), March 2005.
 - http://gotw.ca/publications/concurrency-ddj.htm